


32-bit and 64-bit BarTender

HOW TO SELECT THE RIGHT VERSION FOR YOUR NEEDS



Contents

Overview	3
Differences Between 32-bit and 64-bit	3
Difference in BarTender Performance	3
Determining Whether Your Computer Can Run 64-bit Software	4
Database and Operating System Considerations	6
Databases	6
Operating Systems	6
SDK Considerations	7
Integration Platform Considerations	8
Frequently Asked Questions (FAQ)	9
Related Documentation	10

Overview

Before BarTender 2016, BarTender software was available only in a 32-bit version. In BarTender 2016 through BarTender 2021, all editions are available in both 32-bit and 64-bit versions. This technical document can help you decide whether you should install the 32-bit version or the 64-bit version.

For more information about the installation process, refer to the <u>Installing BarTender</u> topic in the BarTender help system.

Differences Between 32-bit and 64-bit

The terms 32-bit and 64-bit refer to how a computer's central processing unit (CPU) handles information. A 64-bit processor can handle much more random access memory (RAM) than a 32-bit processor can. If your computer has more than 4 gigabytes (GB) of RAM, you almost certainly have a 64-bit processor.

32-bit and 64-bit also refer to operating systems and software. A 32-bit processor can run only 32-bit software, including the operating system. A 64-bit processor can run both 32-bit and 64-bit compatible software, including the operating system.

To run 64-bit software, you must have a 64-bit operating system.



Windows Server has had only a 64-bit version ever since Windows Server 2008 R2 was released in 2009. Later versions of Windows Server do not have a 32-bit option.

Difference in BarTender Performance

With BarTender, the difference in performance between the 32-bit and 64-bit versions is minimal, but a 64-bit installation can be slightly faster and more stable. We recommend that you install the 64-bit version of BarTender whenever possible.

Determining Whether Your Computer Can Run 64-bit Software

Your computer's ability to run 64-bit software depends on the operating system and the processor, as follows:

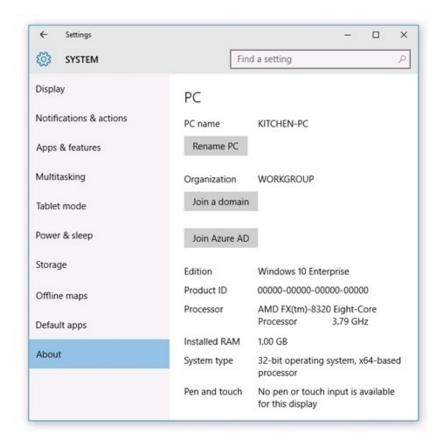
- If you have a 64-bit operating system and a 64-bit processor, you can run 64-bit software.
- If you have a 32-bit operating system and a 64-bit processor, you cannot run 64-bit software.
- If you have a 32-bit operating system and a 32-bit processor, you cannot run 64-bit software.

You can view your operating system and processor information by using the Windows Start menu.

In Windows 10

You can use the **System** dialog to determine whether you have a 32-bit or 64-bit processor and/or operating system. To do this, follow these steps:

- 1. Open the **Start** menu, and then click **Settings**.
- 2. On the **Settings** page, click **System**.
- 3. In the left navigation pane, click **About**, and then view the information for **System type**.



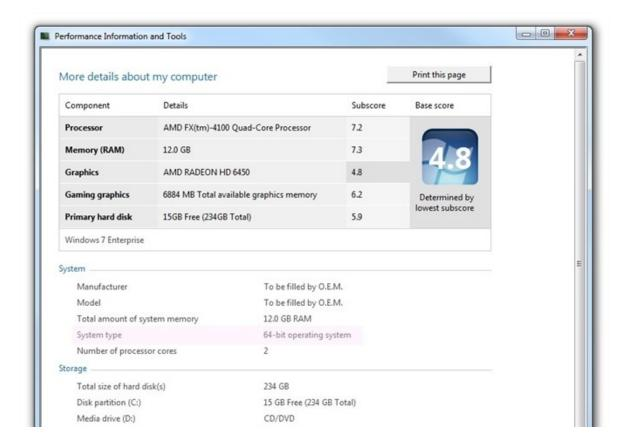
In Older Versions of Windows

You can use the **Performance Information and Tools** dialog to determine whether you have a 32-bit or 64-bit processor and/or operating system. To do this, follow these steps.



The process that you use to access processor performance information and tools might vary depending on the version of Windows that you are running. If you are in doubt, refer to your computer's documentation to see the processor type.

- 1. Open the **Start** menu.
- 2. In the search field, type **Performance Information and Tools**.
- 3. Click the link for View and print detailed performance and system information or View and print details.
- 4. In the **System** section, view the information for **System type**. If it is a 64-bit system, you have a 64-bit processor, and you can run 64-bit software. If it is a 32-bit system, you might still have a 64-bit processor. Refer to step 5.
- 5. Under **64-bit capable**, see whether your system can run **64-bit** software. (If your computer is currently running a **64-bit** version of Windows, you won't see the **64-bit capable** listing.)



Database and Operating System Considerations

Although we recommend that you install the 64-bit version of BarTender whenever possible, there are exceptions.

Databases

If you use 32-bit external database drivers, you must install the 32-bit version of BarTender. External database drivers include the following types:

- OLE DB
- ODBC
- Microsoft Excel
- Microsoft Access

Natively supported databases, such as Microsoft SQL Server, work with either the 32-bit or 64-bit version of BarTender.

Operating Systems

When you are determining whether to install the 32-bit version or 64-bit version of BarTender, keep in mind that the BarTender drivers must match or be compatible with operating system drivers.

If you have a 32-bit operating system, you must install the 32-bit version of BarTender. Your operating system will not support the 64-bit version, even if you're running it on a 64-bit processor.

If you have a 64-bit version of Windows, you can install either the 64-bit or the 32-bit version of BarTender. We recommend the 64-bit version, but you might want to install the 32-bit edition if you are using certain OLE DB or ODBC drivers or if you want to develop a 32-bit application by using the BarTender .NET software development kit (SDK).

Refer to the following quick reference table.

Processor	Operating system	Can install 32-bit cli- ent	Can install 64-bit cli- ent
32-bit	32-bit	Yes	No
64-bit	64-bit	Yes	Yes
64-bit	32-bit	Yes	No

SDK Considerations

If you have a custom 32-bit print client application that previously used the BarTender 32-bit Print SDK (Seagull.BarTender.dll), you must install the 32-bit version of BarTender. The 64-bit version will not work with your application. However, you can install the 32-bit version of BarTender even if you have a 64-bit processor and a 64-bit operating system. For more information, refer to the Database and Operating System Considerations chapter of this technical document.

If you plan to use the BarTender SDK to write a 64-bit program with ActiveX, you must install the 64-bit version of BarTender.

i

When the 64-bit version of BarTender was introduced, Seagull Scientific also moved to Microsoft .NET Framework 4.0. Because of this, a client application that is compiled to run against BarTender 10.1 will not work out of the box with BarTender 2016 and later versions; it must be rebuilt.

Because you must rebuild the application so that it targets .NET 4.0 anyway, you might also want to change the architecture of the application to 64-bit (assuming that your application has no other 32-bit dependencies).

Integration Platform Considerations

Running a 32-bit version of BarTender on a 64-bit operating system is not supported when you are using the BarTender Integration Platform. If you plan to use Integration Builder, ensure that you are running the 32-bit version of BarTender on a 32-bit operating system or the 64-bit version of BarTender on a 64-bit operating system.

For more information about the BarTender Integration Platform, refer to the BarTender Integration Methods and Integrating with BarTender Integration Builder technical documents:

https://www.seagullscientific.com/resources/white-papers/

Frequently Asked Questions (FAQ)

Is the 64-bit version of BarTender better than the 32-bit version?

No. Both versions have full functionality and contain all of the features that are implemented in BarTender 2016 and later versions of BarTender. A 64-bit version might be slightly faster and more stable than a 32-bit version.

Do I have to use the new 64-bit version of BarTender?

No. However, if you have a 64-bit processor and a 64-bit operating system, the 64-bit version is optimal.

Is there any reason to install the 32-bit version of BarTender on my 64-bit operating system?

You must install the 32-bit version of BarTender if one or more of the following conditions apply:

- You have a custom 32-bit print client application that uses a previous version of the BarTender .NET SDK (Seagull.BarTender.dll).
- You are using a 32-bit external database driver, such as older versions of Excel or Access, because you cannot install the 64-bit versions.

I got a "Database Software Conflict" error while trying to install BarTender. What does that mean?

It means that you are trying to install the 64-bit version of BarTender on a 32-bit system. In this case, you must install the 32-bit version of BarTender.

If I write a 32-bit application, will it run on the 64-bit version of BarTender?

No. If you write a 32-bit application by using CPP or .NET, you must use the 32-bit Seagull.BarTender.dll with a 32-bit BarTender installation. If you write a 64-bit application by using CPP or .NET, you must use the 64-bit Seagull.BarTender.dll with a 64-bit BarTender installation.

Related Documentation

Technical Documents

- BarTender Integration Methods
- Integrating with BarTender Integration Builder

To view and download technical documents, visit:

https://www.seagullscientific.com/resources/white-papers/

User Guides

 Getting Started with BarTender https://support.seagullscientific.com/hc/categories/200267887

BarTender Help System

- Installing BarTender
- Reading Data from Databases

Other Resources

Please visit the BarTender website at https://www.seagullscientific.com

© 2022 Seagull Scientific, Inc. BarTender, Intelligent Templates, Drivers by Seagull, the BarTender logo, and the Drivers by Seagull logo are trademarks or registered trademarks of Seagull Scientific, Inc. All other trademarks are the property of their respective owners.

